### Supporting Weak Image Annotations for Similar Facial Image Retrievals

G.Naga Mani<sup>1</sup>, M.Pravarsha<sup>2</sup>, Dr.V.Anandam<sup>3</sup>

<sup>1,2</sup> Asst.Professor & <sup>3</sup>Professor, Department of Computer Science and Engineering, VCE, HYD

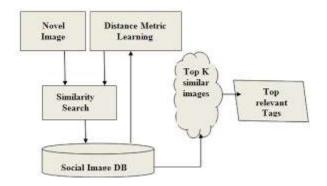
Abstract: The web search tool returns a great many pictures positioned by the essential words separated from the encompassing content. Existing article acknowledgment systems to prepare characterization models from human-named preparing pictures or endeavor to deduce the connection/probabilities in the middle of pictures and commented magic words. proficient in supporting in mining Albeit comparatively looking facial picture results utilizing feebly named ones, the learning phase of above bunch based close estimations is shortened with idleness elements for ongoing usage which is fundamentally highlighted in our showings. So we propose to utilize shading based division driven auto face location methodology combined with an adjusted Clustering Based Approximation (CBA) plan to decrease the dormancy but then holding same proficiency amid questioning. The specialized phases of our proposed drew closer is highlighted in the accompanying stream diagram. Every phase of the above specialized procedure guarantees the question results at tremendously lessened handling time in this way making our method much achievable for ongoing usage.

Index Terms: Clustering based Approximation, Facial Image retrieval, Data mining Image retrieval.

#### I. INTRODUCTION

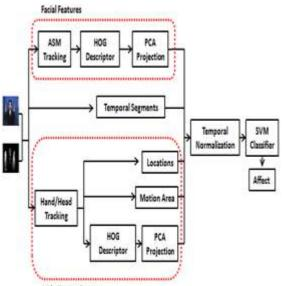
Auto face annotation can be helpful to numerous true applications. For instance, with auto face annotation methods, online photograph sharing destinations (e.g., Face book) can naturally comment clients' transferred photographs to encourage online photograph hunt and administration. Moreover, confront annotation can likewise be connected in news feature space to distinguish imperative persons showed up in the features to encourage news feature recovery and synopsis assignments. Traditional face annotation methodologies are regularly regarded as a broadened face acknowledgment issue, where distinctive characterization models are prepared from an accumulation of well labeled facial pictures by

utilizing the administered or semi-directed machine learning procedures. As of late, some developing studies have endeavored to investigate a promising quest based annotation worldview for facial picture annotation by mining the World Wide Web (WWW), where an enormous number of pitifully named facial pictures are openly accessible. Rather than preparing unequivocal order models by the general modelbased face annotation approaches, the pursuit based face annotation (SBFA) worldview plans to handle the mechanized face annotation exploiting so as to undertake substance based picture recovery (CBIR) strategies mining huge pitifully named facial pictures on the web. One test confronted by such SBFA worldview is the way to adequately misuse the short rundown of hopeful facial pictures what's more, their feeble marks for the face name annotation errand. To handle the above issue, we research and build up an inquiry based face annotation plan. Specifically, we propose a novel unsupervised name refinement (URL) plan by investigating machine learning strategies to upgrade the marks simply from the pitifully named information without human manual endeavors.



## Figure 1: Image retrieval with similar search of relevant images.

Distinctive parts of human physiology are utilized to confirm a man's personality. The study of determining the personality regarding diverse attributes characteristic of individual is called biometrics. The attributes quality can be comprehensively ordered into two classes i.e. physiological and behavioral. Estimation of physical elements for individual recognizable proof is an age old practice which goes back to the Egyptians period. Yet, it was not until nineteenth century that the investigation of biometrics was broadly utilized for individual recognizable proof and security related issues. With the progression in innovation, biometric validation has been broadly utilized for access administration, law requirement, security framework.



**Body Gesture Features** 

# Figure 2: Temporal image extraction based on pixel rotation.

A man can be recognized on the premise of distinctive physiological and behavioral attributes like fingerprints, confronts, iris, hand geometry, stride, ear example, voice acknowledgment, keystroke example and warm mark. This paper shows an enhanced shading based division strategy to section the skin districts in a gathering picture and utilization of skin based division in face discovery. Skin based division has a few favorable circumstances over other face discovery strategies like this technique is verging on invariant against the changes of size of face, introduction of face. The essential point of skin based division is to distinguish the pixels speaking to the skin areas and non skin locales. After location of pixels which speaks to the skin district, the following assignment is to order the pixels which speak to the appearances and none confronts.

#### II. SEARCH BASED FACE ANNOTATION

The framework stream of the proposed system of inquiry based face annotation, which comprises of the taking after steps:

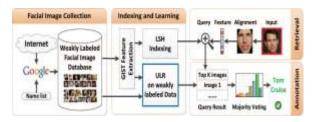
- 1. Facial picture information accumulation;
- 2. Face location and facial component extraction;
- 3. High-dimensional facial component indexing;

4. Figuring out how to refine pitifully marked information;

5. Comparative face recovery; and

6. Face annotation by lion's share voting on the comparative faces with the refined marks.

The initial four stages are generally directed before the test period of a face annotation assignment, while the last two stages are led amid the test period of a face annotation undertaking, which typically ought to be done proficiently. We quickly depict every progression underneath.



### Figure 3: Face annotation with respect to mining weekly labeled image images.

The primary step is the information gathering of facial pictures as appeared in Fig. 3a, in which we crept a gathering of facial pictures from the WWW by a current web internet searcher (i.e., Google) as per a name rundown that contains the names of persons to be gathered. As the yield of this creeping procedure, we should acquire an accumulation of facial pictures; each of them is connected with some human names. Given the way of web pictures, these facial pictures are frequently loud, which don't generally relate to the right human name. In this way, we call such sort of web facial pictures with loud names as feebly named facial picture information.

The second step is to preprocess web facial pictures to concentrate face-related data, including face identification and arrangement, facial area extraction, and facial element representation. Besides the indexing step, another key stride of the system is to draw in an unsupervised learning plan to improve the mark nature of the feebly named facial pictures. This procedure is critical to the whole pursuit based annotation structure subsequent to the name quality plays a basic variable in the last annotation execution.

#### **III. RELATED WORK**

Sung and Poggio proposed and effectively actualized Gaussian bunches to demonstrate the appropriation of facial and non face designs. Rowley et.al utilized fake neural system for face identification. Yang et.al characterized face recognition strategies in four classes. (i) Knowledge based (ii) highlight invariant (iii) format coordinating (iv) appearance based. Lu et.al utilized parallel neural system for face acknowledgment. Zhao et.al proposed Linear Discriminant Analysis (LDA) for face acknowledgment.

#### **Face Databases**

There are distinctive standard face databases accessible in web. This segment demonstrates a standard's percentage face databases. Yale Database: It comprises of an arrangement of standard 165 highly contrasting pictures of 15 distinct individuals (11 Images for every Person) taken from Yale college standard database for utilization in facial calculation. Every one of the pictures are legitimately adjusted and taken in same and great lighting and foundation conditions. Determination of every picture is taken as 320x243 pixels. Figure 3 demonstrates a portion of the countenances of Yale database.

#### **IV. SEGMENTATION AND FACE** DETECTION

Shading model is to determine the hues in some standard. A shading's percentage models utilized is RGB shading model for shading screens, CMY and CMYK model for shading printing. HSV shading model is the round and hollow representation of RGB shading model. HSV remains for shade, immersion and quality. In each barrel, the edge around the focal vertical pivot compares to "tone" or it shape the fundamental immaculate shade of the picture, the separation from the hub relates to "immersion" or when white shading what's more, dark shading is blended with immaculate shading it frames the two distinctive structure "tint" and "shade" individually, and the separation along the pivot relates to

In circumstances where shading depiction assumes a fundamental part, the HSV shading model is frequently favored over the RGB model. The HSV model portrays hues comparatively to how the human eye has a tendency to see shading. RGB characterizes shading as far as a blend of essential hues, where as, HSV depicts shading utilizing more commonplace examinations, for example, shading, dynamic quality and shine. The shading camera, on the robot, utilizes the RGB model to focus shading. Once the camera has perused these qualities, they are changed over to HSV values. The HSV qualities are then utilized as a part of the code to focus the area of a particular item/shading for which the robot is looking. The pixels are separately checked to figure out whether they coordinate a foreordained shading limit.

#### V. PERFORMANCE EVALUATION

This analysis expects to further look at the relationship between the annotation execution and the quantity of facial pictures per individual in building the facial picture database. Not at all like the past analysis with main 100 recovery facial pictures for every individual in the database, had we made three variables of changed size databases, which comprise of main 50, 75, and 100 recovery facial pictures for each individual, separately. We signify these three databases as P050, P075, and P100, individually.

It is clear that the bigger the quantity of facial pictures per individual gathered in our database, the better the normal annotation execution can be accomplished. This perception is trifling following more potential pictures are incorporated into the recovery database, which is helpful to the annotation errand. We likewise saw that broadening the quantity of facial pictures per individual when all is said in done prompts the increments of computational expenses, including time and space costs for indexing and recovery and also the ULR learning expenses. We mean to assess the increasing speed execution of the two proposed grouping based close estimation plans (BCBA and DCBA) on the extensive database DB1000. A decent close estimation is relied upon to accomplish a high lessening in running time with a little misfortune in annotation execution. In this way, this test assesses both running time and annotation execution.

#### IJDCST @Dec-2015, Issue- V-3, I-8, SW-17 ISSN-2320-7884 (Online) ISSN-2321-0257 (Print)

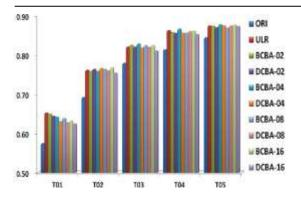


Figure 5: The comparison of different image retrieval applications.

The running time of CBA plan for the most part comprises of three sections: 1) the season of building the likeness lattice C; 2) the season of grouping; and 3) the aggregate time of running ULR calculation in every subset. Most importantly, the proposed CBA plan could essentially diminish the running time for the mark refinement assignment. For instance, for BCBA and DCBA plans with qc 1/4 02, the aggregate running time could diminished from around 26,629 seconds to 7,131 (27 percent) seconds and 7,130 (27 percent) seconds, separately. Second, expanding the estimation of bunch number qc by and large prompts less running time, be that as it may, the lessening gets to be minor where qc is bigger than some limit (e.g., qc 1/4 08). Third, the running time of the division grouping calculation is a touch littler than the one of bisecting the K-mean calculation. The reasons prompting this ravel are twofold: one arrives is no requirement for multi circles in every separation venture of DCBA, another is the similitude lattice ^ C is straightforwardly utilized for MST building without additional calculation.

A few perceptions can be drawn from the above results: to begin with, the MKL and CL calculations function admirably for the classes with less clamor (e.g., Person 1 and Person 9), however they come up short for the classes where more examples are mislabeled and broadly conveyed. Second, by receiving the diagram data, both LPSN and ULR could deal with every one of the classes better. Clearly, by discovering the greatest quality in every name vector, we can recuperate the perfect name framework from the refined mark network FULR.

VI. CONCLUSION

A promising pursuit based face annotation system, in which we concentrated on handling the basic issue of improving the name quality and proposed a ULR calculation. To further enhance the adaptability, we likewise proposed a bunching based estimate arrangement, which effectively quickened the advancement undertaking without presenting much execution debasement. From a broad arrangement of investigations, we found that the proposed strategy accomplished promising results under a mixture of settings. Despite the fact that there are a few instances of false positives, the general execution of the proposed calculation is entirely acceptable. The preparation pictures on which the calculation is tried are characteristic pictures taken under uncontrolled conditions. The face's effectiveness discovery was observed to be 73.68%.

#### **VII.REFERENCES**

[1] "Mining Weakly Labeled Web Facial Images for Search-Based Face Annotation", by Dayong Wang, Steven C.H. Hoi, proceedings in IEEE TRANSACTIONS ON KNOWLEDGE AND DATA ENGINEERING, VOL. 26, NO. 1, JANUARY 2014.
[2] S. Satoh, Y. Nakamura, and T. Kanade, "Name-It: Naming and Detecting Faces in News Videos," IEEE MultiMedia, vol. 6, no. 1, pp. 22-35, Jan.-Mar. 1999.

[3] P.T. Pham, T. Tuytelaars, and M.-F. Moens, "Naming People in News Videos with Label Propagation," IEEE Multimedia, vol. 18, no. 3, pp. 44-55, Mar. 2011.

[4] L. Zhang, L. Chen, M. Li, and H. Zhang, "Automated Annotation of Human Faces in Family Albums," Proc. 11th ACM Int'l Conf. Multimedia (Multimedia), 2003.

[5] T.L. Berg, A.C. Berg, J. Edwards, M. Maire, R. White, Y.W. Teh, E.G. Learned-Miller, and D.A. Forsyth, "Names and Faces in the News," Proc. IEEE CS Conf. Computer Vision and Pattern Recognition (CVPR), pp. 848-854, 2004.

[6] J. Yang and A.G. Hauptmann, "Naming Every Individual in News Video Monologues," Proc. 12th Ann. ACM Int'l Conf. Multimedia (Multimedia), pp. 580-587. 2004.

[7] J. Zhu, S.C.H. Hoi, and M.R. Lyu, "Face Annotation Using Transductive Kernel Fisher Discriminant," IEEE Trans. Multimedia, vol. 10, no. 1, pp. 86-96, Jan. 2008.

[8] A.W.M. Smeulders, M. Worring, S. Santini, A. Gupta, and R. Jain, "Content-Based Image Retrieval at the End of the Early Years," IEEE Trans. Pattern

Analysis and Machine Intelligence, vol. 22, no. 12, pp. 1349-1380, Dec. 2000.

[9] S.C.H. Hoi, R. Jin, J. Zhu, and M.R. Lyu, "Semi-Supervised SVM Batch Mode Active Learning with Applications to Image Retrieval," ACM Trans. Information Systems, vol. 27, pp. 1-29, 2009.

[10] X.-J. Wang, L. Zhang, F. Jing, and W.-Y. Ma, "AnnoSearch: Image Auto-Annotation by Search," Proc. IEEE CS Conf. Computer Vision and Pattern Recognition (CVPR), pp. 1483- 1490, 2006.

[11] Social Media Modeling and Computing, S.C.H. Hoi, J. Luo, S. Boll, D. Xu, and R. Jin, eds. Springer, 2011.